Time Delay Reset Switches

4106/T /TD

The Time Delay Reset Switch has been designed to reduce energy consumption by automatically switching lights OFF a preset period after they were switched ON. Each Reset Switch normally operates an individual light or a group of fittings.

Lights fitted with an Reset Switch can be turned ON or OFF by the local or remote switch, this overcomes the usual tendency to switch ON all the lights in an area as a matter of course.

Mechanical Features

- Housing Standard BESA
- Mounting Size 68mm x 68mm x 80.6mm
- · Cable Entry Knockout provided

Current Rating

The 4000 Series Reset Switches are rated at 8 amps and 120 μ f of flourescent lighting, with or without power factor correction capacitors.

Technical Information

Overall Dimensions: 220mm x 56mm x 54mm

Temperature Range: 0-55 deg C

Case: Black Noryl PVC

Voltage: 240V 50Hz

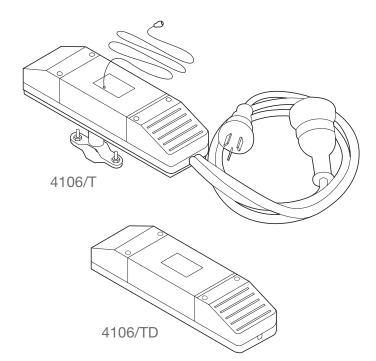
Current Rating: 8 amps continous

120µF capacitance

Benefits

Time Delay Reset Switches can reduce electricity consumption by:

- Eliminating blanket lighting from a central switch. eg. the first to arrive in the morning will not be switching on 100% of the lighting.
- Allowing zone lighting when the premises is not fully utilised.
 eg. for night, shifts or periods when less than full staff are working.
- Reducing needless lighting when reduced levels are adequate. eg. for cleaning or security staff.



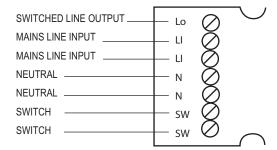
Time Delay Reset Switches 4106/T /TD

Interconnection

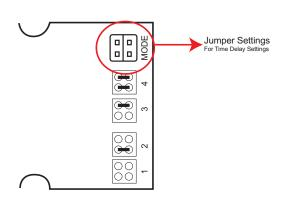
Connections are made via screw terminals suitable for solid or stranded cable up to 4 sq mm.



Mains Connections



Jumper Settings



Options



4. 120 minutes



3. 60 minutes



2. 20 minutes



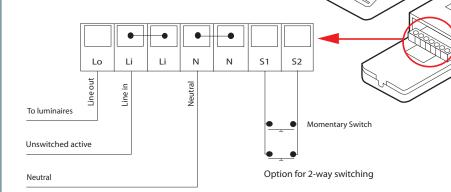
1. No Time Delay

Electrical Connections

When the switch is operated, the light is turned ON, and will remain on until the integral timer cycle is completed.

The integral timer is factory set to approximately 20 min, it can be set between the following values:

- Minimum 20 min (approx)
- · Maximum 120 min (approx)



Note: As the integral timer is part of live circuitry, any adjustments should be made with mains isolated.

If the mains supply is disconnected, the light will turn OFF, and remain OFF when the supply is reconnected, ie. reset to off.

Operating the switch while the light is ON, will turn the light OFF, and vice versa.

Ordering Information

Catalogue Number Description

4106/TD Time Delay Reset Switch
4106/T Pull cord time delay reset switch