



# **DATA SHEET**

# PD 360i/8 Basic SMB

Order description
PD 360i/8 Basic SMB

Item number

GTIN

EB10430473 4015120430473



















### **Product description**

- Presence detector with 360° field of detection For ceiling mounting
- $\bullet\,$  Range of up to 8 m in the diameter at a recommended installation height of 3 m
- 10 A high-performance relay
- Zero-cross switching for gentle switching
- Remote controllable
- Factory setting for immediate operational readiness

### Technical data

GENERAL		
Conformity	CE, RoHS, WEEE	
warranty	5-year	
MOUNTING		
Installation type	Surface mounting	
Installation position	Ceiling	
HOUSING		
Dimensions	Height/Depth 50 mm, Ø 99 mm	
Weight	114 g	
Housing material	UV-stabilised polycarbonate	
Protection type	IP 40	
Permissible ambient temperature	0 °C+50 °C	
Relative humidity	5 - 93 %, non-condensing	
Colour	white, similar to RAL 9010	
Terminal	4.0 mm <sup>2</sup>	
ELECTRICAL VERSION		
Protection class	II	
Nominal voltage	230 - 230 V / 50 Hz	
SENSORS		
Power consumption	0,2 W	
Detection angle	360°	
Detection range diagonally	8 m	
Detection range head-on	6 m	

Presence detection range	4 m
Field of detection	50 m <sup>2</sup>
Recommended installation height	3 m
Max. mounting height	5 m
Light measurement	mixed light
Level of brightness	5 - 2000 lx
Number of light channels	1
Number of switching contacts	0
Slave input	No
Slave input Number of parallel switchable detectors	No 6
Number of parallel switchable detectors	6
Number of parallel switchable detectors Fully automatic	6 yes
Number of parallel switchable detectors Fully automatic Semi-automatic	6 yes yes
Number of parallel switchable detectors Fully automatic Semi-automatic Impulse feature	6 yes yes yes
Number of parallel switchable detectors Fully automatic Semi-automatic Impulse feature constant lighting control	yes yes yes false

## CONTROL

Channel 1	Lighting
Interface	Switching
Contact	make contact/non-floating
Switching capacity channel 1	230 V AC 50 Hz, 2300 W/10 A (cos # = 1), 1150 VA/5 A (cos # = 0.5)
In-rush current	78 A / 5 ms
Switch-off delay channel 1	15 s - 30 min
Master/slave function	false
constant lighting control	false
Manual override	yes





# **DATA SHEET**

# PD 360i/8 Basic SMB

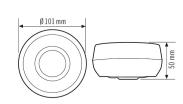
Order description Item number GTIN

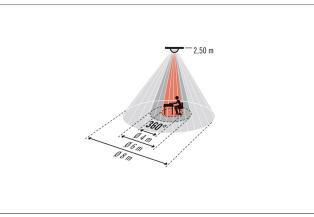
PD 360i/8 Basic SMB EB10430473 4015120430473

#### **Accessories**

Product designation	Item number	GTIN
ESY-Pen	EP10425356	4015120425356
Mobil-PDi/MDi	EM10425509	4015120425509
Mobil-PDi/MDi-universal	EP10433993	4015120433993
Basket guard 180/90	EM10425608	4015120425608

## Scale drawing Field of detection

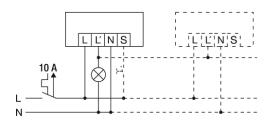




Operating area approx. Ø 4 m
Head-on to detector approx. Ø 6 m

Passage area / diagonally to detector approx. Ø 8 m

#### Circuit diagram



Standard operation with additional control by means of a closing button. If required, the light can be manually switched on or off with the button. To extend the field of detection, the detectors can be connected in parallel.

## **Energy Conservation Solutions Pty Ltd**

Exclusive Distributor for **ESYLUX** in Australia Locations: VIC/TAS, NSW, QLD, ACT, SA/NT & WA Phone: **1300 306 136** 

For contact details visit: www.ecs.net.au